


Postsecondary Attainment Profile

WOONSOCKET, RI



WORKING-AGE POPULATION (AGE 25 - 64) ¹	23,236	559,348	NO HIGH SCHOOL DIPLOMA		11%
ATTAINMENT RATE: ASSOCIATE DEGREE OR HIGHER (AGE 25 YEARS AND OVER) ¹	26%	42%	HIGH SCHOOL & EQUIVALENT	35%	28%
MEDIAN EARNINGS (AGE 25 YEARS AND OVER) ¹	\$36,505	\$45,211	SOME COLLEGE	21%	18%
UNEMPLOYMENT RATE (FEBRUARY 2021) ²	10%	8%	ASSOCIATE	8%	8%
			BACHELOR'S +	18%	34%

EDUCATION ATTAINMENT BY RACE/ETHNICITY¹ Woonsocket Population (Age 25 and Over) by Educational Attainment and Race

HISPANIC/LATINX **POPULATION**¹

Age 25 and Over by Educational Attainment

AM. IND.				BLACK		NAT.HAW		SOME		TWO OR				Age 25 and Over by Educational Attainment			
	/AKN		ASI	AN	/AFRIC/			ER P.I.		RACE		RACES	WHITE			WOON- SOCKET	RI
	W	RI	W	RI	W	RI	W	RI	W	RI	W	RI	W	RI	NO		
NO HIGH SCHOOL	21%	27%	15%	13%	23%	15%	0%	1%	28%	34%	16%	14%	18%	9%	HIGH SCHOOL DIPLOMA	35%	26%
DIPLOMA	2170	2170	1.570		2370	1370	0 /0	1 /0	2070	J + 70	1070	1-+70	1070	J 70	HIGH SCHOOL	31%	36%
HS GRAD &	49%	38%	32%	18%	27%	32%	0%	35%	28%	32%	20%	25%	37%	28%	& EQUIVALENT	5170	5070
EQUIVALENT		JU /U	5270	10 /0	2770	5270	070	5570	2070	JZ /0	2070	2370	5770	2070	SOME COLLEGE OR ASSOCIATE'S	28%	23%
SOME COLLEGE OR ASSOCIATE'S	17%	20%	15%	16%	33%	32%	0%	2706	22%	720%	55%	31%	29%	26%	DEGREE	2070	
DEGREE	1770	2070	1370	1070	5570	5270	070	27 70	2270	2370	5570	5170	2970	2070	BACHELOR'S +	7%	14%
BACHELOR'S +	13%	15%	38%	52%	17%	21%	0%	38%	22%	10%	9%	30%	16%	36%			/ .

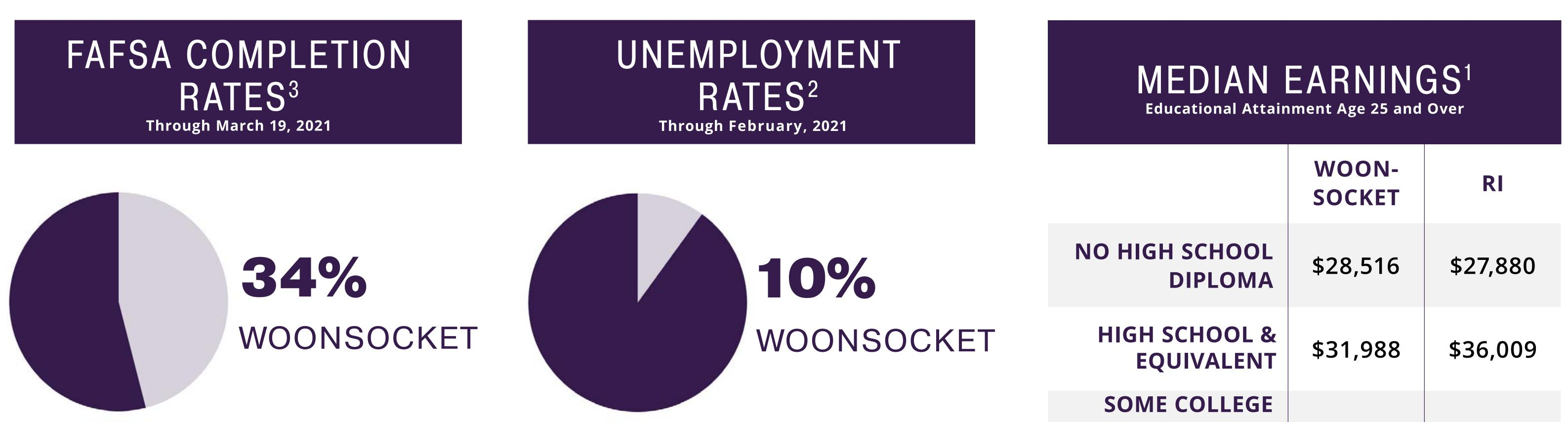


PG.1



POSTSECONDARY ATTAINMENT PROFILE

WOONSOCKET, RI



		OR ASSOCIATE'S DEGREE	\$34,916	\$40,976
54%	8%	BACHELOR'S	\$42,500	\$56,642
STATEWIDE	STATEWIDE	GRADUATE/ PROFESSIONAL	\$75,531	\$76,777

POSTSECONDARY EDUCATION TRANSITION ⁴	RI STATE SCHOLARSHIPS ⁴	RI PROMISE ⁶
5,363 RHODE ISLAND	\$9,595,000	CCRI ENROLLED
HIGH SCHOOL STUDENTS	IN SCHOLARSHIPS WERE AWARDED TO	2,271 RI PROMISE
ENROLLED IN A DUAL	8,652	FIRST-TIME FIRST YEARS
AND/OR CONCURRENT COURSE.	STUDENTS AT RHODE ISLAND'S 3 PUBLIC	IN FALL 2020.
OF THOSE,	AND 9 PRIVATE INSTITUTIONS OF	57%

161 (3%) WERE **WOONSOCKET STUDENTS.**

HIGHER EDUCATION IN ACADEMIC YEAR 2019-20. \$1,109 WAS THE AVERAGE AWARD.

ENROLLED IN POSTSECONDARY

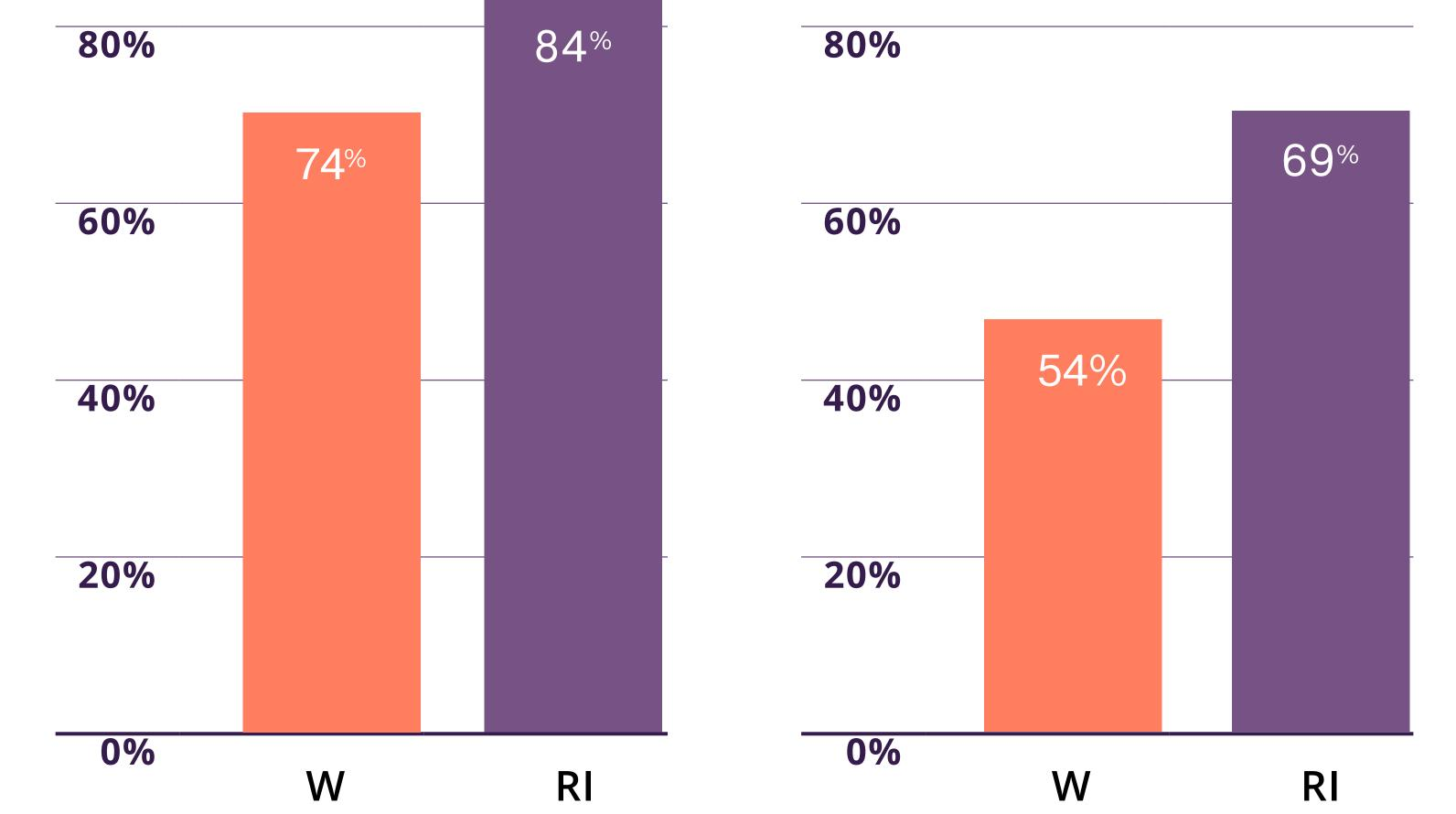
EDUCATION WITHIN ONE YEAR

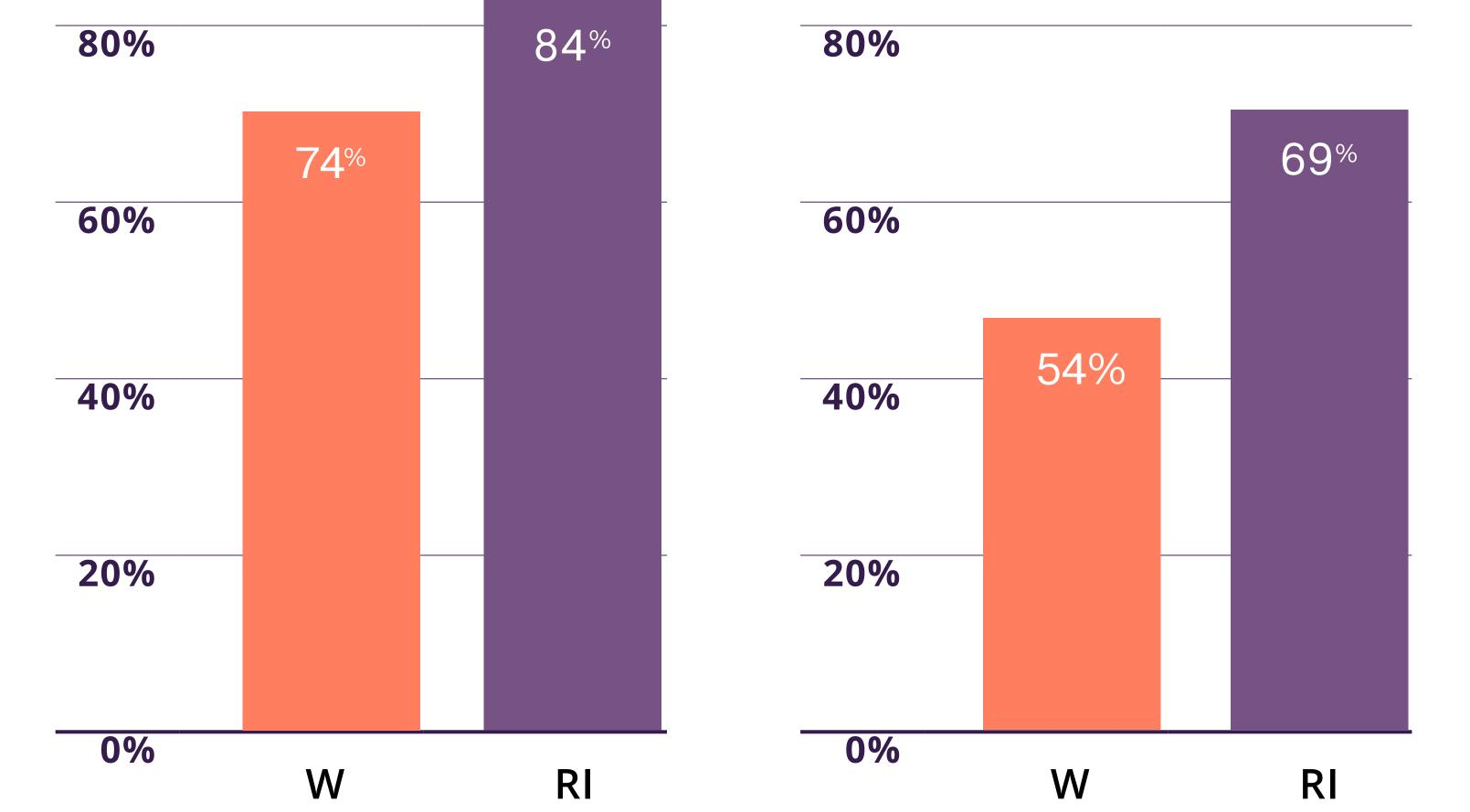
OF HIGH SCHOOL GRADUATION.⁵

OF FALL 2019 COHORT RETURNED IN FALL 2020.

GRADUATED FROM HIGH SCHOOL IN FOUR YEARS.⁵

100%





100%

DATA SOURCES

¹ 2015-2019 American Community Survey 5-Year Estimates Data

Tables

² RI Department of Labor and Training Local Area Unemployment

Statistics for February 2021

- ³ U.S. Department of Education's Office of Federal Student Aid
- ⁴ RI Office of the Postsecondary Commissioner
- ⁵ RI Department of Education 2019-2020 District Report Cards
- (graduation rates and postsecondary enrollment is based on
- 2018-19 public high school graduates)
- ⁶ Community College of Rhode Island Fall 2020 Rhode Island

Promise Report to the Commissioner of Postsecondary

Education



PG.2